











AGENDA









AGENDA



COMPANY OVERVIEW

SERVICE PERFORMANCE 2019

9 Countries



operation bases and network

534,942 Units



automotive yard throughput


175,682 TEUs



dangerous goods throughput



529,354 Tons



cold storage inventory handled

192,463 Trips



the number of trip of transportation

66,361 Containers



the number of container of rail yard management

OUR SERVICES:

• % = Revenue Contribution as of Q4-2019



AGENDA



HIGHLIGHT IN Y2019

HIGHLIGHT IN Y2019

Q1/19



ND 33 BOK SENG

- Acquired 23.94 Percent of Shares in Transimex Corporation : TMS (Vietnam)
- CJ JWD Logistics Started operation
- JWD Bokseng Started operation

Q3/19



- PCS (Pacific Cold Storage) Building No.8 (ASRS System) started operation
- _WD | STORE IT! =
 - Expanded self storage phase 2 at Siam branch

ON-GOING PROJECT



New ASRS warehouses



Built to suit



JWD Cold Chain Express



Order Fulfillment Center



New branches of Self Storage

KEY EVENTS UPDATE

Q2/19

 PCS (Pacific Cold Storage) signed new contract with THPD (Thailand post Distribution) & renovated WH in Bangna 6,000 Sq.m. to Cold Storage



Q4/19

- JTS (JWD Transport) awarded Barge
 Terminal Project
- JWDAS's (JWD Art Space) grand opening at JWDST Siam branch
- ATL (Autologic) started new projects with customers
- Pilot launch JWD Cold Chain Express project
- PCS (Pacific Cold Storage) started
 THPD project
- JWDST (JWD Store it) Ramintra &
 Thiamruammit branch started operate













HIGHLIGHT IN Y2019





Acquired 23.94 Percent of Shares in Transimex Corporation : TMS (Vietnam)



JWD Bokseng Started operation



CJ JWD Logistics Started operation



Pacific Cold Storage signed new contract with THPD (Thailand post Distribution) & renovated WH in Bangna 6,000 Sq.m. to Cold Storage.



Pacific Cold Storage Building No.8 (ASRS System) started operation in Jul.19

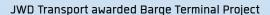


JWD Store it expanded self storage phase 2 at Siam branch

HIGHLIGHT IN Y2019









Autologic started new projects with customer



Pacific Cold Storage started THPD project in Dec.19



JWD Art Space grand opening at JWDST Siam branch



Pilot launch JWD Cold Chain Express project



JWD Store it Ramintra & Thiamruammit branch started operate in Dec.19

AGENDA



PROJECTS UPDATE

JWD BUSINESS STRUCTURE



PROJECT CARGO







3 YEARS BUSINESS ROADMAP

REGIONAL MARKET PENETRATION

INTERNATIONAL MARKET PENETRATION

2019

2020

2021

2022

Integrated
Logistics
Management

Multi-modal & Regional Connectivity

Business
Integration Through
Technology

Supply Chain Management





3 YEARS BUSINESS ROADMAP: DOMESTIC

2020 2021 2022

B2B Logistics

- > Pharmaceutical logistics
- Project logistics
- Freight management
- Built to suit service

- Transportation M&A
- Automotive M&A
- Business integration platform
- Cold chain supply chain management
- Fully automated warehouse

B2C Logistics

- Cold chain express
- Food market place
- CJ & THPD network
 sharing & optimization
- Order fulfillment center
- Pan-country express delivery
- Business integration platform
- O War room / BI Integration

- Self storage REIT
- Cross-border B2CLogistics

Logistics Infrastructure

- Barge Terminal
- O SRTO

- Rail Transportation
- Regional rail link
- Port Operation

3 YEARS BUSINESS ROADMAP: OVERSEAS

2020 2021 2022

Cambodia

- Regional cross-border connectivity
- Integrated logistics management
- Sihanoukville expansion
- O Poi Pet expansion
- eCom/B2C Logistics
- 4PL Logistics Management
- REIT

Vietnam

- Regional cross-border connectivity
- Food & Cold chain
 logistics development
- Client network
- Port operation

- Chemical Logistics
- eCom/B2C Logistics
- Document storage
- Business integration platform

- Automotive Logistics
- Cold chain supply chain management
- O REIT

Indonesia

- Food & Cold chain logistics turnaround & stabilization
- O Food & Cold chain M&A
- Automotive logistics M&A
- Business integration platform
- Chemical Logistics
- 4PL Logistics Management

PROJECT UPDATE: MULTIMODAL TRANSPORTATION


JWD wins contracting services to operate container lifting & moving at barge terminal.











Barge docking

Containers discharge

Yard manangement

Move to inter. port

The objectives of the project :

- To support a shift mode of transportation from land to water.
- To be a role model of a coastal terminal with a systematic and advanced management.
- To upgrade Laem Chabang Port to be an integrated marine transportation hub.

SCOPE OF WORK

CONTAINER LIFTING

Berth Planning
Inwards & Outwards Documents
Vessel Planning & Operations
Yard Planning & Operations
Gate Receiving & Delivering Operations

MOVING

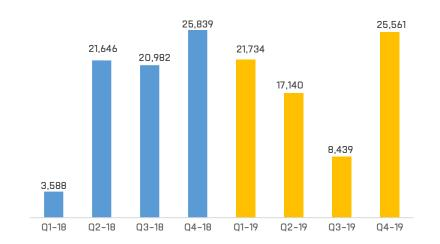
Moving to the container depot and vice versa for inbound and outbound containers

PROJECT UPDATE: MULTIMODAL TRANSPORTATION



RAIL YARD MANAGEMENT

Number of Containers



From end of Q4 through Y2020 the rail transportation throughput resumed back to normal level and improve continuously. Throughput drops during Q2-Q3 2019 were resulted from the shrinking export volume of petrochemical and pulp business from Thai Baht currency strengthening and U.S. China trade War.

PROJECT UPDATE: ASRS WAREHOUSE









ENHANCED PICK ACCURACY



BETTER UTILIZATION OF SPACE



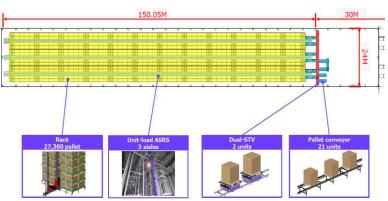
IMPROVED INVENTORY CONTROL

NEW ASRS Cold Storage in Mahachai

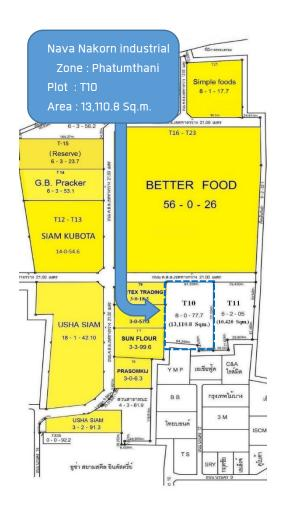
- Automatic Cold Storage Warehouse
- Located in Mahachai , Building No.9
- Storage capacity 10,000 pallet
- CAPEX 250 MB.
- Expect to Start operate by the end of Q4-2020

NEW ASRS Document Storage in Suwintawong

- Automatic Warehouse
- Area 25 W x 180 L x H 32 m
- Storage capacity 27,360 pallet, 738,720 box
- 3 Double deep travelling cranes
- CAPEX 250 MB.



SITE LOCATION





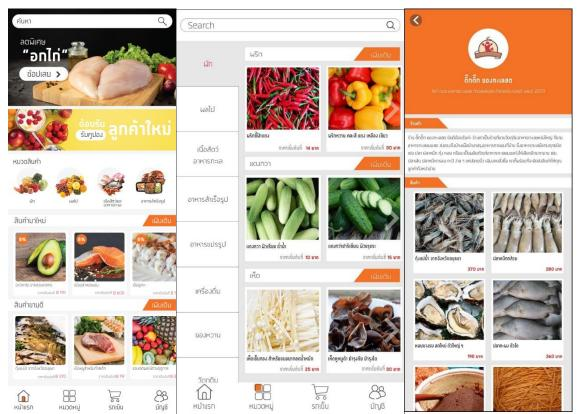
PROJECT DETAIL

CAPEX:	150 MB.	
■ LAND	50 MB.	
CONSTRUCTION	100 MB.	
CONSTRUCTION PERIOD	8 MONTH	
REVENUE:	2.6 MB. / MONTH	
■ RENTAL	1.3 MB. / MONTH	
OPERATION	1.3 MB. / MONTH	

PROJECT UPDATE: JWD COLDCHAIN EXPRESS





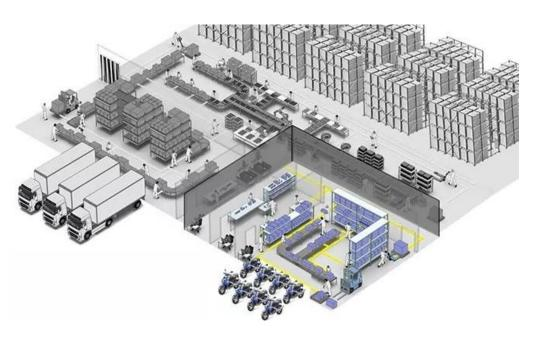


Our Services*

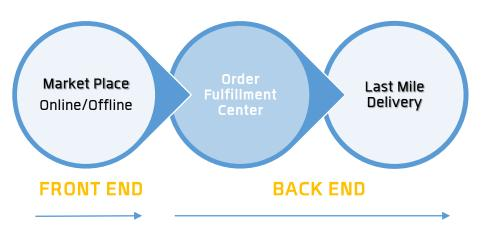
- Market Place
- Warehouse Management
- Fulfillment Center
- Express Delivery
- * For Cold Chain Services



PROJECT UPDATE: ORDER FULFILLMENT CENTER



E-COMMERCE FUNCTION



CAPABILITY DETAIL

- Total area usage 11,820 sqm.
- O Warehouse 11,550 sqm. (75 m. x 154 m.)
- Office 270 Sq.m.
- O 6,800 locations ASRS
- O 2,032 pallets location Selective Rack
- O 3,400 cases Mini Load
- O 1,360 Sq.m. Chill/Cold room area
- Automate packing M/C
- O 9 docking Inbound and outbound
- Max Cap. Picking Order 8,160 pcs/day (8hrs),
 16,320 pcs/day (16hrs)
- 1.5 Years for construction + equipment installation
- O CAPEX 300 MB.
- Expect to start construction in Y2021

PROJECT UPDATE: SELF STORAGE



Current Branches

Occupancy Rate*

JWD Store it! Srikreetha

94.9 %

JWD Store it! Ramintra **

JWD Store it! Siam

45.2 %



JWD Store it! Thiamruammit **

Average rate by quarter (As of Q4-2019)

** Started operation in DEC.2019

On Going Branch

CAPEX: 16 MB. AREA: 874 Sq.m

CAPEX: 25.5 MB

AREA: 2,000 Sq.m

PHASE I: 993 Sq.m

PHASE II: 1,007 Sq.m

JWD Store it! Rama 9 - Ramkhamheng

CAPEX: 20 MB.

AREA: 1,380 Sq.m

Expect to start operate in Jul. 2020



PROJECT UPDATE: JWD AUTOLOGIC NEW PROJECTS











AutoLogic Company Limited, a JWD subsidiary specializing in automotive logistics business, was awarded contracts from three new projects in Q4 2019 worth a total of 130 million baht to be realized as revenue from Y2020 onward.

- On-site yard management located in the Eastern Seaboard Industrial Estate, Rayong Province.
- On-site yard management for the manufacturer of a leading European automobile brand located in the Hemaraj Industrial Estate.
- The renting of warehouse area to take delivery and manage the vehicles for a leading automobile brand from Japan.

Total Service Area 600,087 sq.m.

LAEM
CHABANG
Import &
Export Hub
324,707 sq.m.

SAMUT
PRAKAN
Dealer
Distribution
Hub
70,580 sq.m.

ON-SITE AUTO
YARD
204,800 sq.m.

PROJECT UPDATE: VIETNAM



COMPANY MILESTONES

1983 I Establishment of the Transforwarding Joint Stock Company,

2000

Established ICD Transimex,

Established Da Nang Branch, Ha Noi Branch and Hai Phong Branch, Listed 2.200.000 shares of Transimex.

2009

2012

Establishment TMS Transportation and Operating TMS building, Signed "Strategic Business Cooperation

Agreement" with Vinafreight Corporation, Officially renamed as

"Transimex-Saigon Corporation".

•

2013

l 2015 Grand opening of the Transimex
Distribution Center. To be appointed as
General Agent for Dongjin Shipping
(Korea) in Vietnam, Grand opening of
the Da Nang Transimex Logistics
Center

2016


I 2019 Establishment Thang Long Logistics Services Corporation, Grand opening Thang Long Logistics Center in Hung Yen Province.



Transimex's expansion roadmap incorporates strategies for sustainable development and focuses on the core business of the Company via specific targets. These targets are cooperating with strategic partners to build and develop its container terminal & Logistics business at the Northern Gateway Port (Hai Phong) and southern gateway port area (Cai Mep-Thi Vai) in order to ensure connectivity between its marine transport and its container terminal service chain.

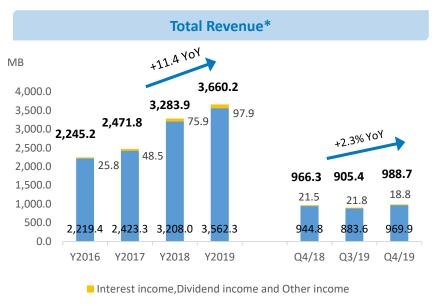
In the future, Haiphong will be able to receive a total capacity of approximately 5 million TEUs, similar to the capacity of Ho Chi Minh Port in southern Vietnam, which has a capacity of approximately 5.94 million TEUs and will have a capacity similar to The Laem Chabang Port has a capacity of 7.78 million TEUs.

AGENDA



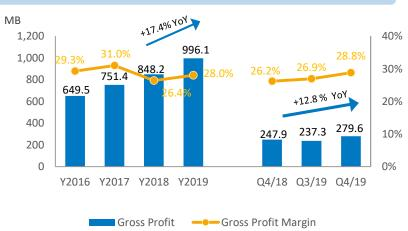
FINANCIAL PART

REVENUE AND GROSS PROFIT



- Revenue from rental and rendering of services
- *Exclude REIT Proceed

Gross Profit and Gross Profit Margin

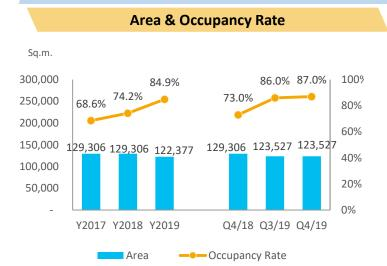


Revenue breakdown 1% 18% General Goods Cold chain 3% 17% 32% 56% 8% 28% Automotive 14% Dangerous Goods ■ Warehouse/Yard Management ■ Transport & Distribution ■ Relocation & Freight Forwarding ■ Records & Info. Management Food Services Other Services

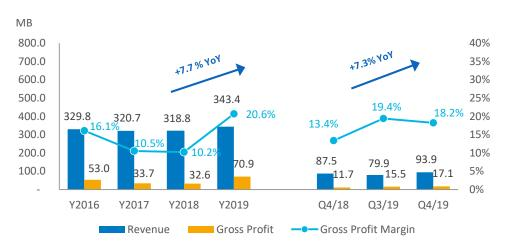
- Revenue for Q4-2019 was THB 969.9 mm, increased 2.6% YoY ,the increased revenue was mainly due to higher revenue from warehouse and yard management business, record and information business and food service business.
- Gross margin was 28.8%.

REVENUE AND GROSS PROFIT BUSINESS

Warehouse & Yard Management: General Goods + Chemical Warehouses



Revenue & Gross Profit

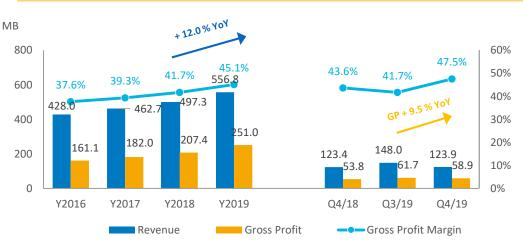


Warehouse & Yard Management: Dangerous Goods Terminal

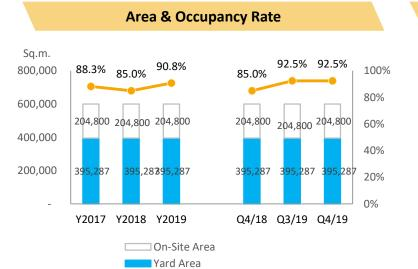
Dangerous Goods Yard Throughput

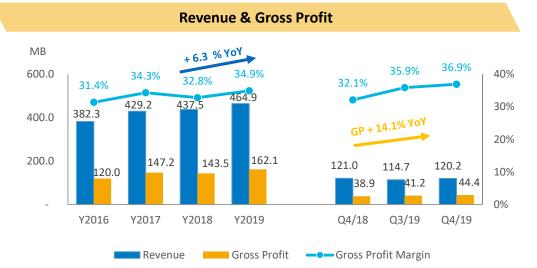


Revenue & Gross Profit

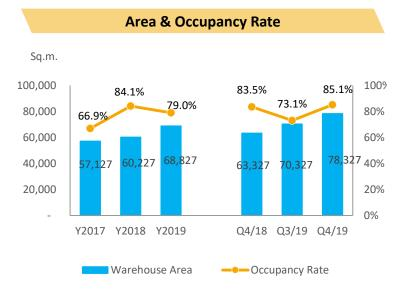


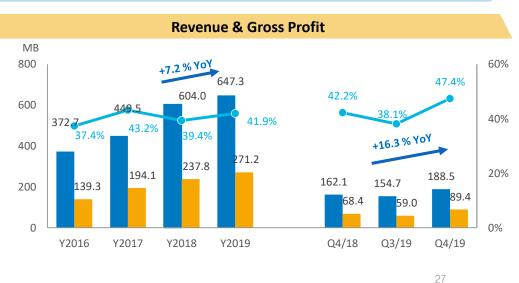






Warehouse & Yard Management: Cold Storage





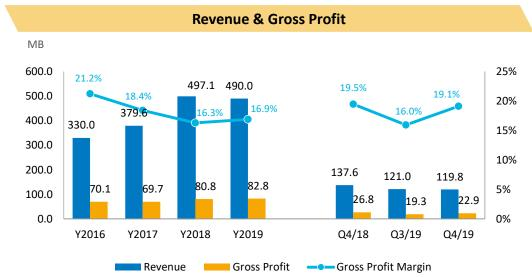
Gross Profit

--- Gross Profit Margin

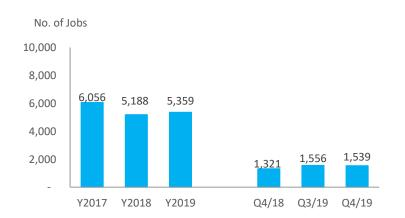
Revenue



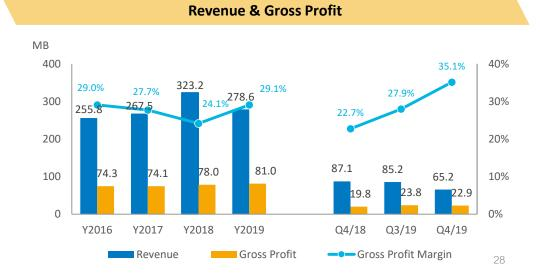


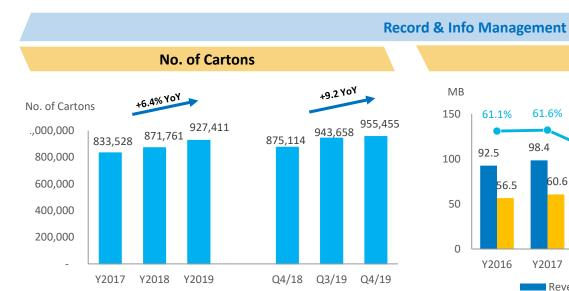


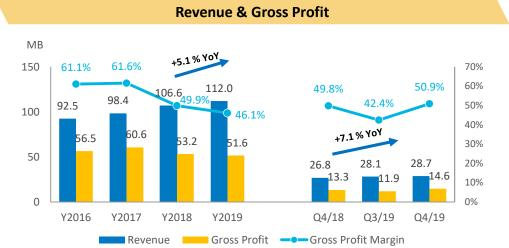
Relocation Service



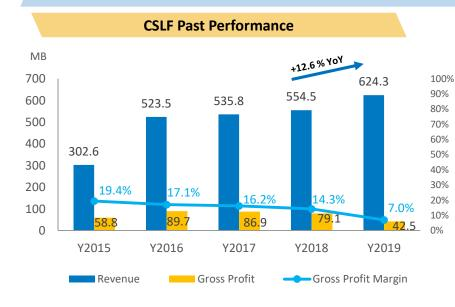
No. of Jobs

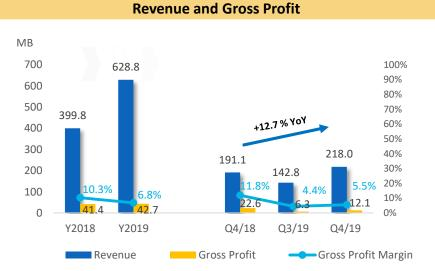




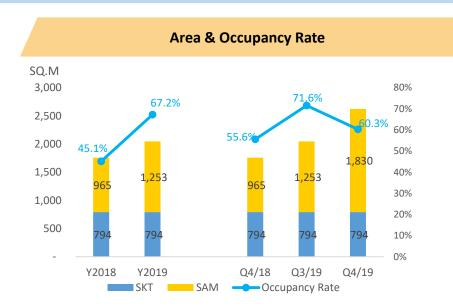


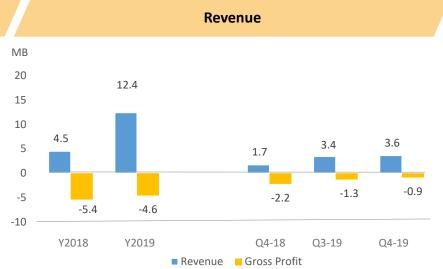
Food Service





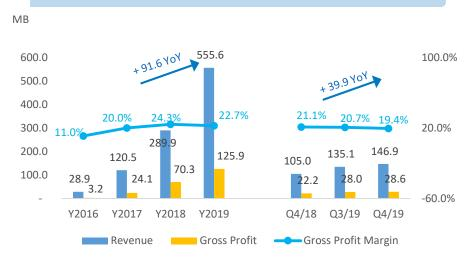
Store it

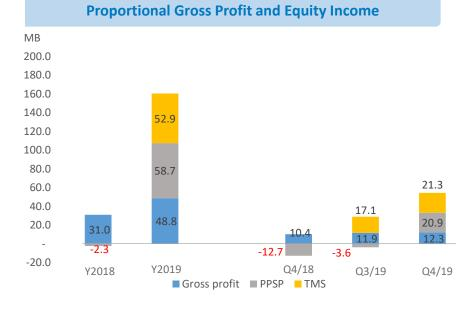




OVERSEAS LOGISTICS OPERATION REVENUE AND GROSS PROFIT*

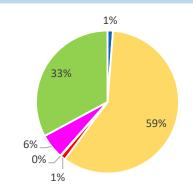






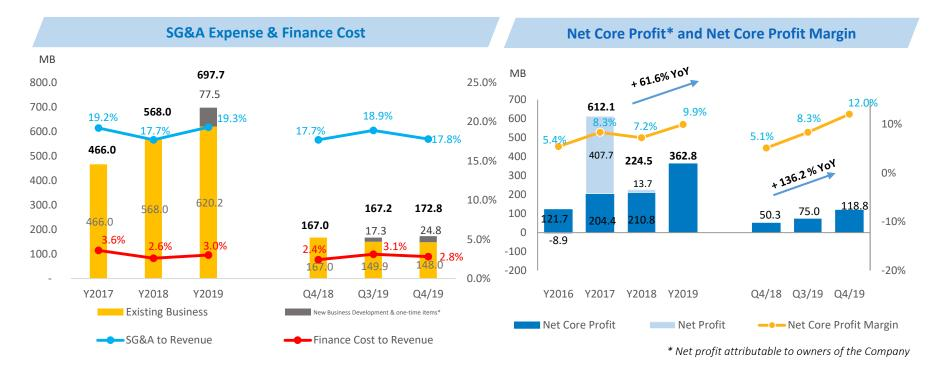
- Overseas Revenue for Q4-2019 was THB 146.9 MB, increased 39.9% YoY, the increased revenue was mainly due to higher revenue from Cambodia and Indonesia.
- Revenue from overseas logistics under JWD Operations (not shown in consolidated financial statement) excludes revenue from Transimex Corporation(TMS), Vietnam and Phnom Penh SEZ Plc (PPSP), Cambodia.

* Proportional Gross Profit and Equity Income breakdown



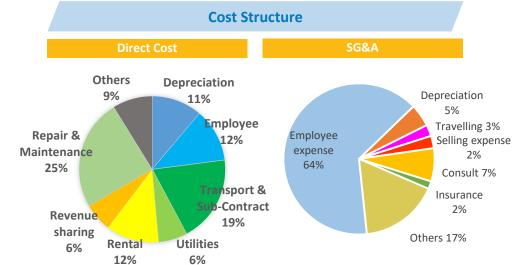
■ Thailand(Cross Border) ■ Cambodia ■ Laos ■ Myanmar ■ Indonesia ■ Vietnam

SG&A Expenses & Net Profit



12.0%.

Finance cost to revenue maintain in the same level as 2018



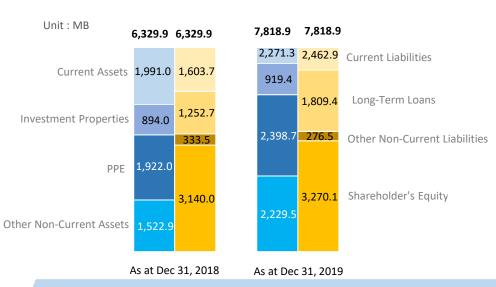
^{*}New business developments include JWD Art space, Cold Chain Express, Barge terminal (Terminal A), Store it and Rail yard management, etc. One-time items includes adjustment of employee benefits according to new labor law. etc.

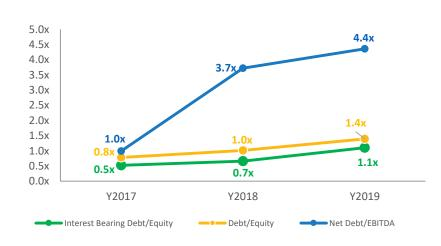
Q4-2019 Net core profit* 118.8 Million, higher than the previous by, Baht 68.5 Million or 136.2% and net core profit margin of

Financial Position



Key Financial Ratios





Cash Flows

(Unit : MM THB)	12-month Period	
(Onit: MINITAD)	2018	2019
Cash and Cash Equivalents at 1 January	1,218.8	456.4
Operating Activities	497.3	452.1
Investing Activities	(1,342.3)	(1,022.3)
Financing Activities	83.9	989.6
Impact of foreign exchange rates	1.3	7.2
Net Increase / (Decrease) in Cash and Cash Equivalents	(759.8)	426.6
Cash included disposal assets group classified as held for sales	(2.6)	2.6
Cash and Cash Equivalents at 31 Dec 19	456.4	885.6



Q&A











LOCATED IN

KEY STRATEGIC LOCATIONS

LCB PORT, AIRPORT, DISTRIBUTION HUB, KEY CITIES



Disclaimer

The information contained in this presentation is strictly confidential and is prepared and provided by JWD InfoLogistics PCL (the "Company" or "JWD") to you solely for your reference. By viewing all or part of this presentation, you are agreeing to maintain absolute confidentiality regarding the information disclosed in this presentation. By attending this presentation, you are agreeing to be bound by the restrictions setout below. Any failure to comply with these restrictions may constitute a violation of applicable securities laws. Neither this presentation nor any part thereof may be (i) used or relied upon by any other party or for any other purpose; (ii) copied, photocopied, duplicated or otherwise reproduced in any form or by any means; or (iii) redistributed, passed on or otherwise disseminated, to any other person either in your organization or elsewhere. By attending this presentation, participants agree not to remove this document, or any materials provided in connection herewith, from the conference room where such documents are provided without express consent from the Company and its respective affiliates or advisors.

Although care has been taken to ensure that the information in this presentation is accurate, and that the opinions expressed are fair and reasonable, the information is subject to change without notice, its accuracy is not guaranteed, has not been independently verified and it may not contain all material information concerning the Company and its subsidiaries. None of the Company nor any of its respective affiliates or advisors nor any of its or their respective members, directors, officers, employees or affiliates make any representation or warranty (express or implied) regarding, nor assumes any responsibility or liability for, the accuracy or completeness of, or any errors or omissions in, any information contained herein. Accordingly, none of the above nor any other person accepts any liability (in negligence, or otherwise) for any loss arising from or in connection with any use of this presentation or its contents.

In addition, this presentation contains financial information and result of operation, and may contain certain projections, plans, strategies, and objectives of the Company, that are not statements of historical fact which would be treated as forward looking statements that reflect the Company's current views with respect to future events and financial performance. These views are based on a number of estimates and current assumptions which are subject to business, economic and competitive uncertainties and contingencies as well as various risks and these may change over time and in many cases are outside the control of the Company and its directors. You are cautioned not to place undue reliance on these forward looking statements, which are based on the current view of the management of the Company on future events. No assurance can be given that future events will occur, that projections will be achieved, or that the Company's assumptions are correct. Such forward-looking statements are not guarantees of future performance and accordingly, the actual results, financial condition, performance or achievements of the Company may differ materially from those anticipated by the Company in the forward looking statements.

In providing this document, the Company does not undertake to provide you with access to any additional information or to update the information contained in the document or to correct any inaccuracies therein which may become apparent.