

## **AGENDA**

- COMPANY OVERVIEW
- 02 3Q19 HIGHLIGHT
- **PROJECTS UPDATE**
- 1 FINANCIAL PERFORMANCE





# COMPANY OVERVIEW

## **OUR SERVICES:**





# 02 3Q19 HIGHLIGHT

#### 3Q19 HIGHLIGHT

#### **EXCEPTIONAL PERFORMANCE FROM EXISTING BUSINESS**

#### IMPACT FROM NEW BUSINESS DEVELOPMENT





#### Rail Management

- The number of containers dropped due to
  - The tariffs of rail transport was increased
- The commodity polymer was significantly dropped



#### Self Storage

Self storage is in initial investment phase. Expanded services of self deposit, art space and expanding 2 more branches



#### Overseas

- Indonesia: ACL performance impacted by high financial cost
- Myanmar and Laos: Operating scale was small. Market readiness was still comparatively low



#### Food service

The vegetable cutting will fully operational in December 2019



#### General Goods

- Occupancy rate reach 85%
- JCS\* expand capacity of 7,000 Sq.m. for serving new customers



#### **Dangerous Goods**

- Revenue growth 17.6% YoY
- Dangerous goods throughputs reached new high record



#### Cold Chain

Cold storage Building No.8 (Automate System) in Mahachai occupancy rate reach 80% (As at Oct 2019)

\*JCS = JWD Chemical and Supply Chain

#### **GROWTH DRIVER IN PIPELINE**



Multimodal transportation



**Project Cargo** 



REIT



Overseas operation in Vietnam, Cambodia, Indonesia



E-Commerce



Regional food service network



Automated warehouse and IT development

# **Dangerous Goods Terminal** Warehousing and storage management within terminal under custom custody. Cannot re-packing; have to strictly follow the import/export entry declaration.

#### JWD Chemical Supply Chain



#### JWD Chemical Supply Chain (JCS)













As of September 2019, 90% of the maximum capacity was used. Moreover, we expand capacity of 7,200 Sq.m. (L-Complex C3) to provide additional for new customers

















#### EXCEPTIONAL PERFORMANCE FROM EXISTING BUSINESS: DANGEROUS GOODS















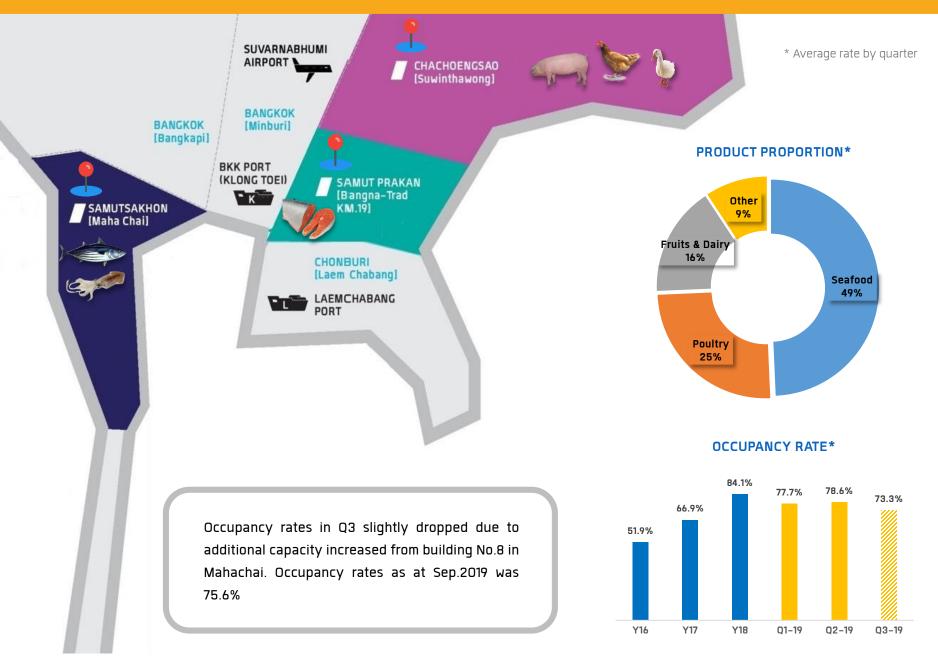








#### EXCEPTIONAL PERFORMANCE FROM EXISTING BUSINESS: COLD STORAGE



#### EXCEPTIONAL PERFORMANCE FROM EXISTING BUSINESS: COLD STORAGE





Warehouse Size: 7,000 Sq.m.

Warehouse Capacity: 15,000 Pallets

Occupancy rate reach 80% (As at Oct.19)














New Project: Cold storage in Bangna K.M.19

Upgrade general warehouse to cold storage
(Pharmaceutical Project)

- Warehouse Size : 6,000 Sq.m.
- CAPEX 85 MB.
- Construction Progress 90%
- Expect to operate in Nov.2019

#### **EXCEPTIONAL PERFORMANCE FROM EXISTING BUSINESS: TRANSPORTATION**



#### **Cross Border Transportation**

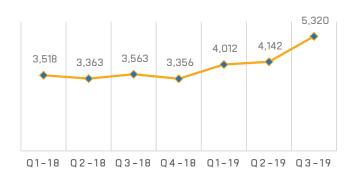
#### Number of Trips



The number of trips cross-border transportation growth more than 300% YoY

#### Car Carrier Transportation

#### Number of Trips



The numbers of trip car carrier transportation increased 49.3% YoY

#### **EXCEPTIONAL PERFORMANCE FROM EXISTING BUSINESS: OVERSEAS**

#### **OVERSEAS: REVENUE AND GROSS PROFIT**

#### MM THB 120% 450 +121.0 % YoY 408.7 400 100% 350 289.9 300 80% +11.6% YoY 250 60% 184.9 200 121.0 40% 150 120.5 97.3 100 70.3 28.9 50 Q3/18 Q2/19 Q3/19 Y2016 Y2017 Y2018 YTD18 YTD19 ■ Revnue Gross Profit

Q3–2019 revenue of overseas logistics operation was Baht 135.1 Million, increased by Baht 14.1 Million or 11.6% YoY,



#### **CAMBODIA**




#### Cold Storage Expansion

- Total area of 1,000 Sq.m.
- Start construction in March 2019
- Construction progress 90%
- Expect to start operation in Nov. 2019

#### EXCEPTIONAL PERFORMANCE FROM EXISTING BUSINESS: OVERSEAS - CAMBODIA





Total Area : 105,000 sq.m

Capacity of container : 4,000 TEU

Warehouse : 4 Bonded Warehouse

Fleet : 50 fleet trucks and 2 Reach Stackers (RSK)



#### Cambodia Port Throughput 2018

#### Phnom Penh Port

Total container import : 102,359 TEU.

Total container Export : 111,212 TEU.

#### Sihanoukville Port

Total container import : 276,729 TEU.

Total container Export : 264,476 TEU.

#### IMPACT FROM NEW BUSINESS DEVELOPMENT: SELF STORAGE





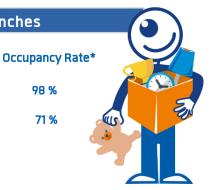
98 %

71 %

JWD Store it! Srikreetha

JWD Store it! Siam

\* Average rate by quarter











#### Y2019 Plan



#### JWD Store it! Ramintra

CAPEX: 16 MB. AREA: 874 Sq.m

Construction Progress 65%



#### JWD Store it! Thiamruammit

**CAPEX**: 25.5 MB

AREA: 2,000 Sq.m PHASE I: 993 Sq.m

PHASE II: 1,007 Sq.m

Construction Progress 75%

<sup>\*</sup>Both location expect to operate in Dec.2019



#### **ADIB COLD LOGISTICS**











































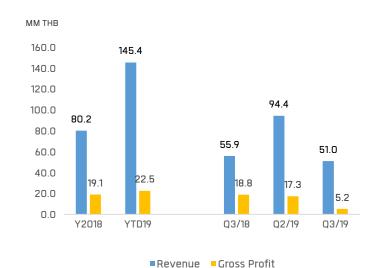




#### **ACL PROJECT UPDATE**

- Expand services for Burger King from 80 to 140 branches within Jan.2020
- Occupancy rate reach 90%

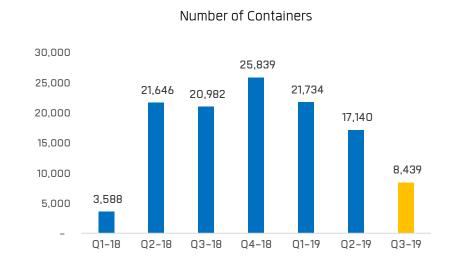
#### **ACL PERFORMANCE**



#### IMPACT FROM NEW BUSINESS DEVELOPMENT: RAIL YARD MANAGEMENT



#### Rail Yard Management



The number of containers dropped due to :

- The tariffs of rail transport was increased
- The petrochemical commodity volume was significantly dropped

## **Global Foodservice Network**









#### **VEGETABLE CUTTING PROJECT**

- The vegetable cutting factory completed construction in October 2019, full revenue expected in Y2020
- Line processing was 90% completed
- On process of product shelf life test.

#### FRESH BAKING PROJECT

- Expanded services to 133 branches
- Additional new customer

#### **OTHERS**

 Entering the peak season of hotpot ingredients, the revenue is building up



# PROJECTS UPDATE

#### JWD GROWTH PLAN Y2019-Y2023



# B2B INTEGRATED LOGISTICS

#### Automotive



Expand to new customers

#### Chemical & Dangerous Goods



Expand more value added services

#### Food& Cold Chain



- Expand new location to serving B2B/B2C
- Set up nationwide, last mile delivery (JWD Cold Chain Express)

#### **Project Cargo**



Tap up with The Eastern Economic Corridor (EEC) Development Plan, Mega project construction

#### Document Storage & Information Management



- JV with strong partner
  - ASRS (Automated System) Facilities



#### **B2C LOGISTICS**

#### Self Storage



Expand the number of JWD Store It! branches to 20, combined space of 20,000 Sq.m within Y2023 to become Thailand's 1st firm to provide self-storage

#### E-commerce



Operate through JV with CJ Logistics, Focus on CJ Mega Smart Hub for serving B2C

# -1./

#### LOGISTICS INFRASTRUCTURE

#### Terminal & Port Operator



Operate model shift with multimodal transport : Barge Terminal operator

#### Rail Transfer Operator



Operate rail yard management

#### JWD GROWTH PLAN Y2019-Y2023



#### **VIETNAM**



Support TMS to expand business footprint to cover Northern & Southern Vietnam

#### CAMBODIA



- Support PPSP to register Secondary– Listing in the Thai stock market
- Support Bokseng to operate Chemical& Dangerous goods in Cambodia

#### **INDONESIA**



Expand Cold Chain, Chemical &
 Dangerous goods and Automotive in
 Indonesia

M&A with the listing company to each country



#### **FOOD SUPPLY CHAIN**





Regional expansion



#### **IT SOLUTION**

- Develop logistics platform
- Plug in with strategic partner



#### **INVESTMENT**

- Focus more on facility development in Thailand
- New REIT expected in Y2020-2021
- Build to suit / Build to operate , e.g. Fulfillment Center





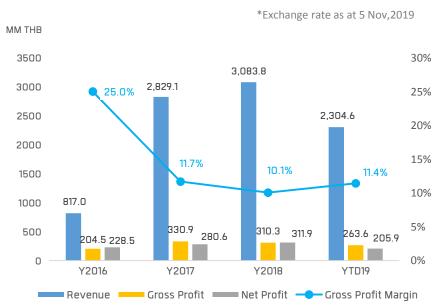


#### TMS EXPANSION INVESTMENT

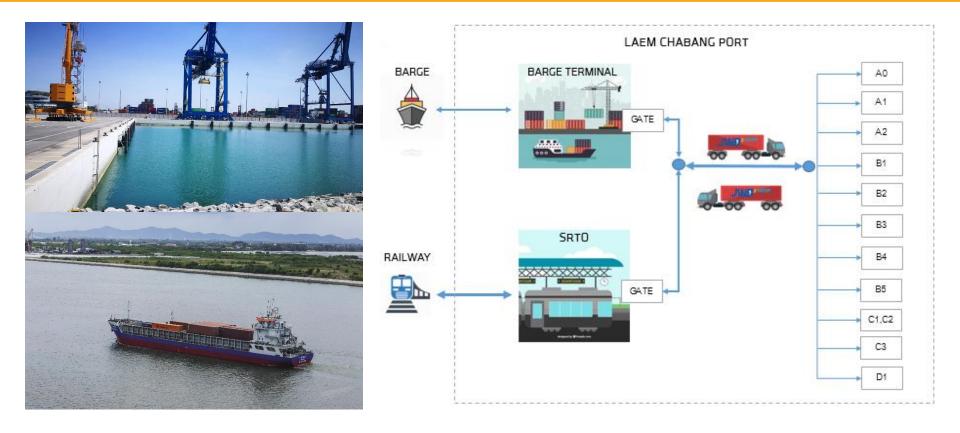
Additional footprint expansion of more than 100,000 Sq.m.

- Expand new phase in Thang Long Logistics Center, 45,000 Sq.m.
- New project expansion in Vinh Loc Industrial Park
  - General Warehouse 43,744 Sq.m.
  - Cold Storage 14,580 Sq.m.

#### TMS Performance



#### PORT OPERATOR: BARGE TERMINAL



JWD has been awarded by Port Authority of Thailand (PAT) as a sole operator of the A0.5 barge terminal to handle lift-on lift-off operation in Laem Chabang Port.

The A0.5 terminal is located between Terminal A1 and A0. The terminal plans to be able to accommodate barges with a capacity of 3,000 DWT and 1,000 DWT, and will be able to facilitate in quicker transshipment services. Furthermore, the A0.5 terminal is proposed to have efficient container handling equipment that allows it to support 300,000 TEUs per year.



#### LOGISTICS SOLUTIONS TO SERVE E-COMMERCE SEGMENTS




#### CJ Logistics Launches Smart Hub Bangna

CJ Logistics Smart Hub Bangna is the first smart hub to be fully equipped with cutting-edge technologies and a proven advanced system from South Korea featuring an automatic wheel sorter system and ITS (Intelligent Scanner). The 71,900 Sq.m. hub is fully equipped with advanced technologies and platforms, and offers parcel and logistics services with a maximum daily capacity of 408,000 units responding to market trends and demands as well as to the rapid expansion of e-commerce in the country



## BOK SENG ONE STOP MEGA PROJECT CARGO LOGISTICS





# Phnom Penh SEZ Plc. (PPSP), the first listed company in Cambodia register Secondary-Listing in the Thai stock market



Phnom Penh SEZ Plc. (PPSP) is on process for Secondary Listing in the Stock Exchange of Thailand. PPSP has carried out various consultation with SEC and expects to complete the listing process by 2021.

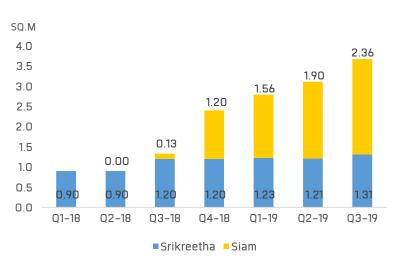
#### SELF STORAGE: SAFE DEPOSIT



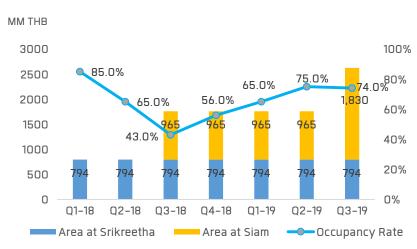
JWD Store It! Siam branch, Safe Deposit has been introduced as JWD's most recently launched service (Sep.2019), which involves the storage of valuables in the safes that meet world-class security standards.



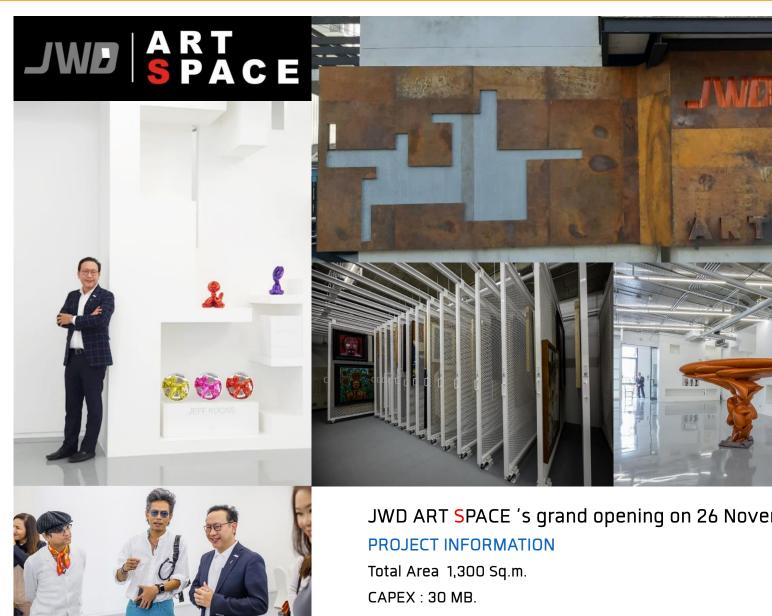
#### Revenue



#### **Area & Occupancy Rate**



#### SELF STORAGE : ART SPACE



JWD ART SPACE 's grand opening on 26 November 2019

Phase I: 126 Rack (Approx. 1,000-1,300 Art Pieces)

Locate in JWD Store it: Siam branch, 3rd Floor

#### IT SOLUTION





#### **Business Intelligence**

- Deploy corporate wide business intelligence
- Develop central control room

#### Benefit

- Identify business opportunity
- Shape new business models
- Improve operation

#### **Automated System**

- Cold Storage building No.9 in Mahachai
- Document Storage
- Fulfillment Center

#### **Benefit**

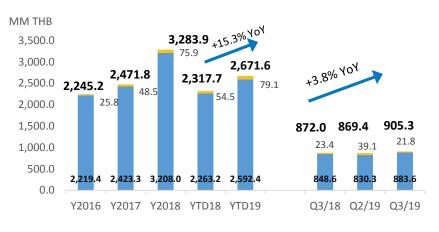
- Labor cost reduction
- Improve efficiency



# FINANCIAL PERFORMANCE

#### **REVENUE AND GROSS PROFIT**

#### **Revenue from Rental & Services**

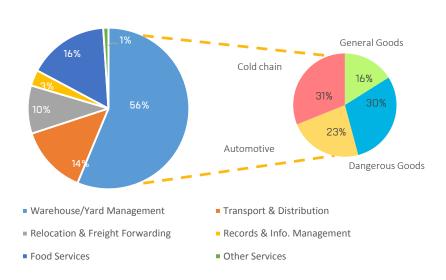


- Interest income, Dividend income and Other income
- Revenue from rental and rendering of services

#### **Gross Profit and Gross Profit Margin**



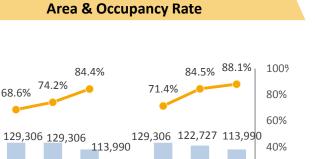
#### Revenue breakdown



- Revenue for Q3-2019 was THB 905.3 mm, increased 4.1% YoY ,the increased revenue was mainly due to higher revenue from warehouse and yard management business, transportation business, record and information business and food service business.
- Gross margin was 26.9%.

#### **REVENUE AND GROSS PROFIT BUSINESS**

#### Warehouse & Yard Management: General Goods + Chemical Warehouses



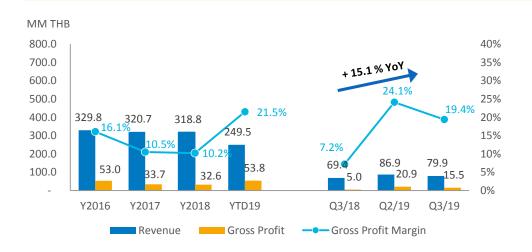
Occupancy Rate

Q3/18 Q2/19 Q3/19

20%

0%

#### **Revenue & Gross Profit**



#### **Warehouse & Yard Management: Dangerous Goods Terminal**

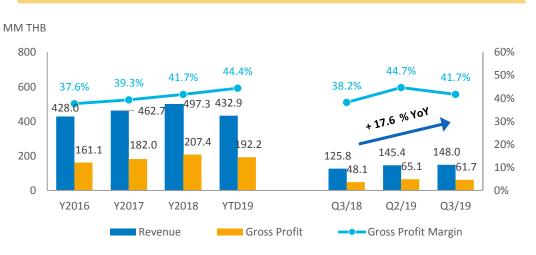
#### **Dangerous Goods Yard Throughput**

Y2017 Y2018 YTD19

Area



#### **Revenue & Gross Profit**



Sq.m.

300,000

250,000

200,000

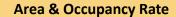
150,000

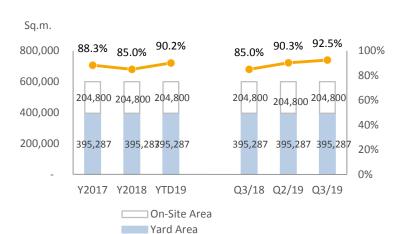
100,000

50,000

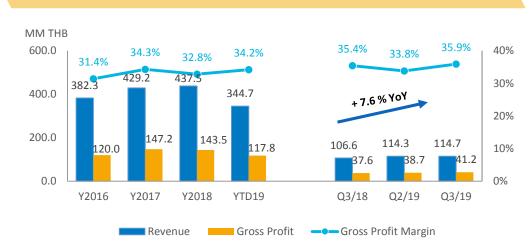
<sup>\*</sup>TEU = Twenty-Equivalent Unit

#### **Warehouse & Yard Management: Automotive**



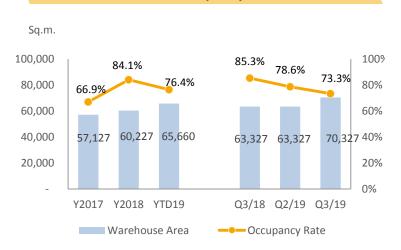


#### **Revenue & Gross Profit**

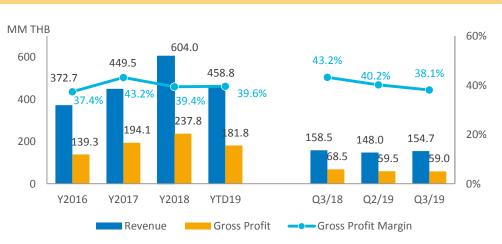


#### Warehouse & Yard Management: Cold Storage

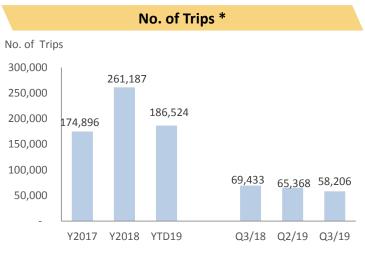
#### **Area & Occupancy Rate**



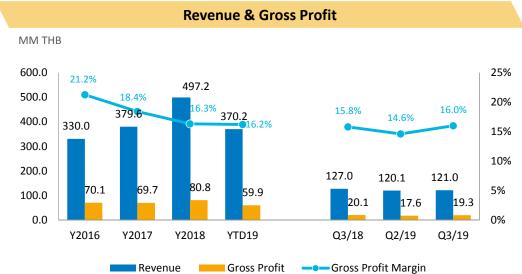
#### **Revenue & Gross Profit**





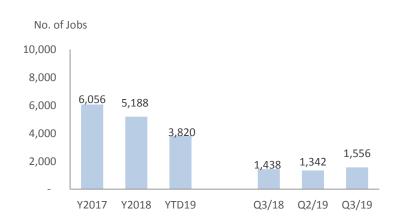




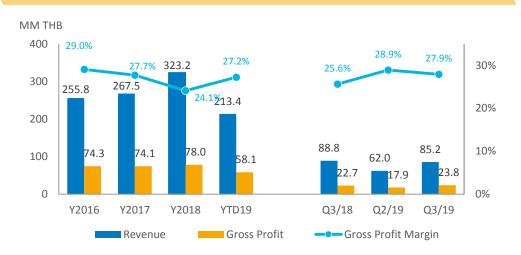


#### **Relocation Service**

#### No. of Jobs



#### **Revenue & Gross Profit**

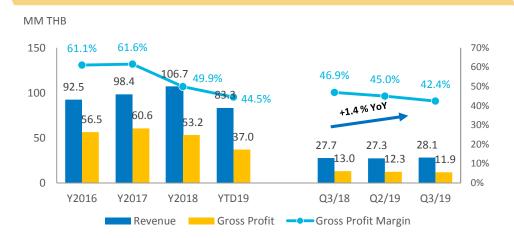


#### **Record & Info Management**

#### No. of Cartons

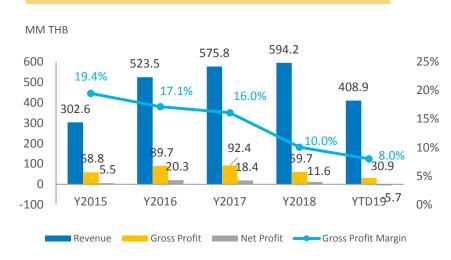
# No. of Cartons .,000,000 833,528 871,761 918,063 876,600 600,000 400,000 200,000 Y2017 Y2018 YTD19 Q3/18 Q2/19 Q3/19

#### **Revenue & Gross Profit**

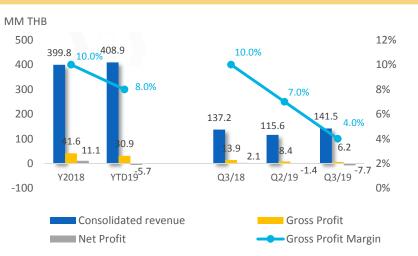


#### **Food Service**

#### **CSLF Past Performance**



#### **Revenue and Gross Profit**





Q2/19

Occupancy Rate

Area at Siam

Y2018

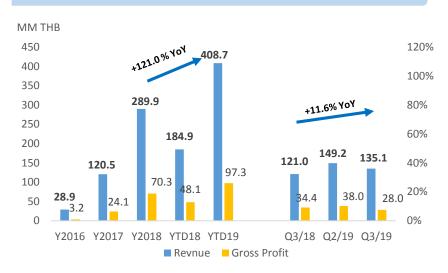
YTD19

Area at Srikreetha

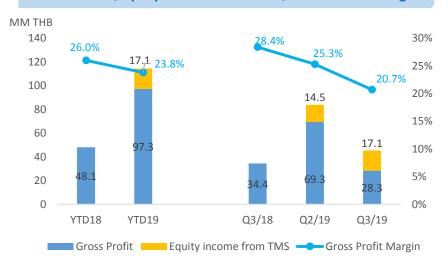
Q3/19

#### OVERSEAS LOGISTICS OPERATION REVENUE AND GROSS PROFIT

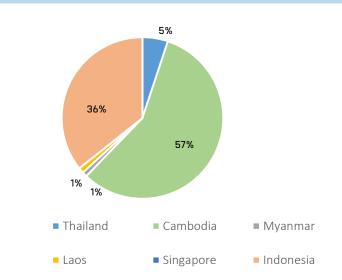
#### **Revenue from Overseas Logistic Operation**



#### **Gross Profit , Equity Income from TMS, Gross Profit Margin**



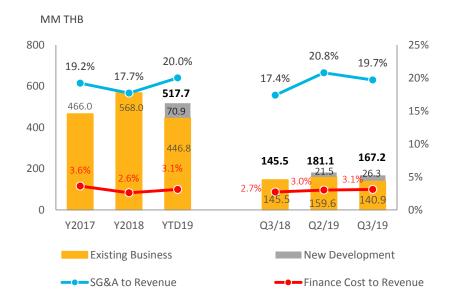
#### Revenue breakdown



- Overseas Revenue for Q3-2019 was THB 135.1 mm, increased 11.6% YoY ,the increased revenue was mainly due to higher revenue from Cambodia and Indonesia.
- Revenue shown excluded revenue from Transimex Corporation,
   Vietnam(TMS)

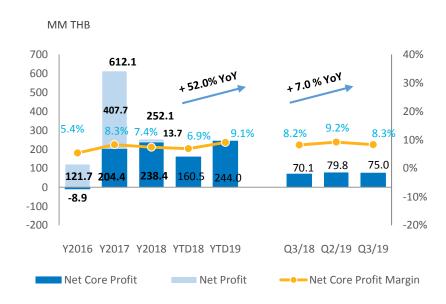
## **SG&A Expenses & Net Profit**

#### **SG&A Expenses & Finance Cost**



#### **Cost Structure Direct Cost** Rental 12% Transport & 3 Depreciation 3% Employee expense Contract 20% Selling expense 64% Revenue 2% sharing 7% Travelling 3% Employee 12% Consult 8% Depreciation 11% epair & ntenance 23% Insurance 2% Others 18% Others 9%

#### **Net Core Profit\* and Net Core Profit Margin**

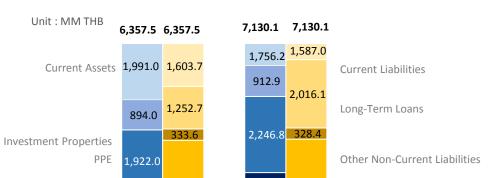


 Q3-2019 Net core profit\* 75.0 Million, higher than the previous by, Baht 4.9 Million or 7.0% and net profit margin of 8.3%.

<sup>\*</sup> Net profit attributable to owners of the Company

### **Financial Position**

#### **Statement of Financial Position**



2,214.2

As at Dec 31, 2018

1,550.5

Other Non-Current Assets

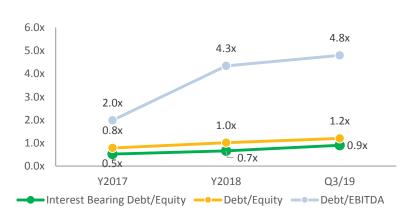
3,167.5



3,198.6

Shareholder's Equity

#### **Key Financial Ratios**



#### **Cash Flows**

(Unit : MM THB)	Nine-month Period	
	2018	2019
Cash and Cash Equivalents at 1 January, April, June	1,218.8	456.4
Operating Activities	324.3	466.6
Investing Activities	(1,204.5)	(980.9)
Financing Activities	245.7	439.0
Increase / (Decrease) in Cash and Cash Equivalents	(634.5)	(75.3)
Impact of foreign exchange rates	(4.4)	6.8
Net Increase / (Decrease) in Cash and Cash Equivalents	(638.9)	(68.5)
Cash included disposal assets group classified as held for sales	(0.8)	2.6
Cash and Cash Equivalents at 30 June, June, September	579.1	390.5

Three-month Period		
Q2/19	Q3/19	
423.4	435.0	
145.1	150.0	
(89.3)	(273.7)	
(51.2)	82.3	
4.6	(41.4)	
7.0	(3.1)	
11.6	(44.5)	
-	-	
435.0	390.5	













**LOCATED IN** 

#### **KEY STRATEGIC LOCATIONS**

LCB PORT, AIRPORT, DISTRIBUTION HUB, KEY CITIES



#### Disclaimer

The information contained in this presentation is strictly confidential and is prepared and provided by JWD InfoLogistics PCL (the "Company" or "JWD") to you solely for your reference. By viewing all or part of this presentation, you are agreeing to maintain absolute confidentiality regarding the information disclosed in this presentation. By attending this presentation, you are agreeing to be bound by the restrictions setout below. Any failure to comply with these restrictions may constitute a violation of applicable securities laws. Neither this presentation nor any part thereof may be (i) used or relied upon by any other party or for any other purpose; (ii) copied, photocopied, duplicated or otherwise reproduced in any form or by any means; or (iii) redistributed, passed on or otherwise disseminated, to any other person either in your organization or elsewhere. By attending this presentation, participants agree not to remove this document, or any materials provided in connection herewith, from the conference room where such documents are provided without express consent from the Company and its respective affiliates or advisors.

Although care has been taken to ensure that the information in this presentation is accurate, and that the opinions expressed are fair and reasonable, the information is subject to change without notice, its accuracy is not guaranteed, has not been independently verified and it may not contain all material information concerning the Company and its subsidiaries. None of the Company nor any of its respective affiliates or advisors nor any of its or their respective members, directors, officers, employees or affiliates make any representation or warranty (express or implied) regarding, nor assumes any responsibility or liability for, the accuracy or completeness of, or any errors or omissions in, any information contained herein. Accordingly, none of the above nor any other person accepts any liability (in negligence, or otherwise) for any loss arising from or in connection with any use of this presentation or its contents.

In addition, this presentation contains financial information and result of operation, and may contain certain projections, plans, strategies, and objectives of the Company, that are not statements of historical fact which would be treated as forward looking statements that reflect the Company's current views with respect to future events and financial performance. These views are based on a number of estimates and current assumptions which are subject to business, economic and competitive uncertainties and contingencies as well as various risks and these may change over time and in many cases are outside the control of the Company and its directors. You are cautioned not to place undue reliance on these forward looking statements, which are based on the current view of the management of the Company on future events. No assurance can be given that future events will occur, that projections will be achieved, or that the Company's assumptions are correct. Such forward-looking statements are not guarantees of future performance and accordingly, the actual results, financial condition, performance or achievements of the Company may differ materially from those anticipated by the Company in the forward looking statements.

In providing this document, the Company does not undertake to provide you with access to any additional information or to update the information contained in the document or to correct any inaccuracies therein which may become apparent.