





## I. Q1-2017 Highlights

**II.** Financial Performance

III. Project Update







# I. Q1-Y2017 Highlights

MO'CROUP / MO'MER MO'MER MO'MER MO'MER MO'MER MO'MER MO'MER MO'MER MO'MER











### Key Events Update on Q1-2017



#### General Goods Warehouse & Yard Management

- JCS signed contract with new key customer, targeted to reach break-even point by Q3/17
- LCL acquired permit from custom to operate consolidation hub, planned to start by Q2/17
- Expirations of service contract of key customers



#### Automotive Warehouse & Yard Management

- Planning stage in 2 factories for Siam JWD Logistics Co., Ltd., start operation in Q2/17 and more factories in pipeline.
- Additional service contracts from both new and existing customers.



#### Dangerous Goods Warehouse & Yard Management

 Consistent margin after additional margin share to the Port Authority of Thailand by increased number of throughput continuously.



#### Cold Storage Warehouse & Yard Management

 Rapid recovery in stock level from an unclear IUU Fishing problem

### **On-going Project**

- Start operation of LCL Consolidation Hub in May-17
- Siam JWD Logistics will recognize revenue in Q2/17
- JWD Express Project
- Solar Roof Project

- Multi country consolidation in Free Zone cold storage
- Logistics hub project in Cambodia
- Chemical project in Cambodia
- Overseas and Domestic M&A Plan





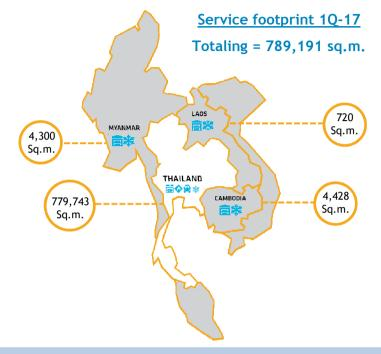
# **II. Financial Performance**



# Total Revenues and Service Capabilities

Warehouse Capacities					
(Unit: sq.m.)	2015	2016	1Q-17		
General goods	111,720	131,106	131,106		
Chemicals & Dangerous goods	10,032	10,032	10,032		
Cold chain service	52,265	54,327	54,327		
Record & Info Management	14,520	14,520	14,520		
Other services	21,951	9,951	9,951		
Total	210,488	219,936	219,936		

Yard Capacities					
(Unit: sq.m.)	2015	2016	1Q-17		
Chemicals & Dangerous goods	173,968	173,968	173,968		
Automotive Yard	395,287	395,287	395,287		
On-site Automotive Yard	156,742	273,542	273,542		
Total (Excl. on-site space)	569,255	569,255	569,255		

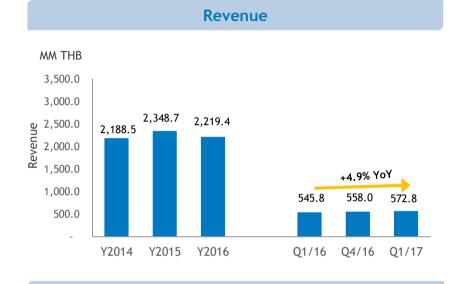


Total Revenue and Growth

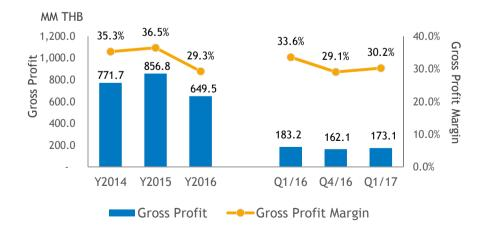




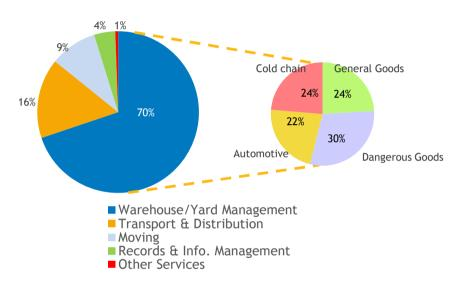




**Gross Profit and Gross Profit Margin** 



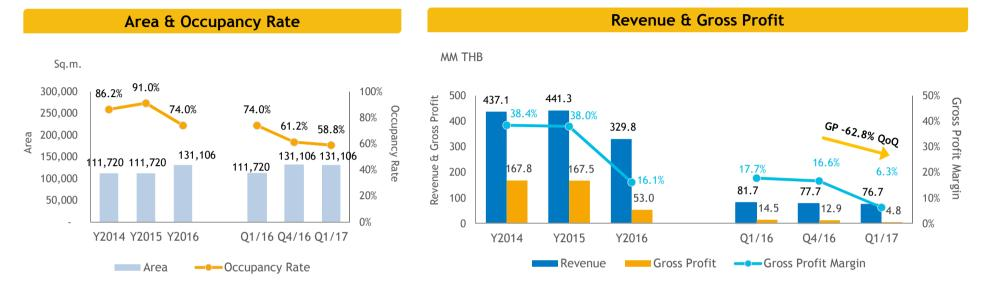
Revenue breakdown



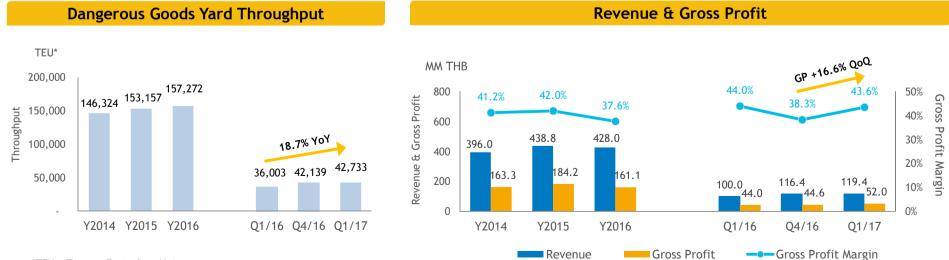
- Revenue for Q1-2017 was THB 572.8 mm, increased 4.9% YoY due to general warehouses and yard management business and transportation and distribution business.
- Higher gross margin of 30.2% due to a recovery stock level in cold chain business.

# **Revenue and Gross Profit by Business**





#### Warehouse & Yard Management: Chemical and Dangerous Goods



\*TEU = Twenty-Equivalent Unit

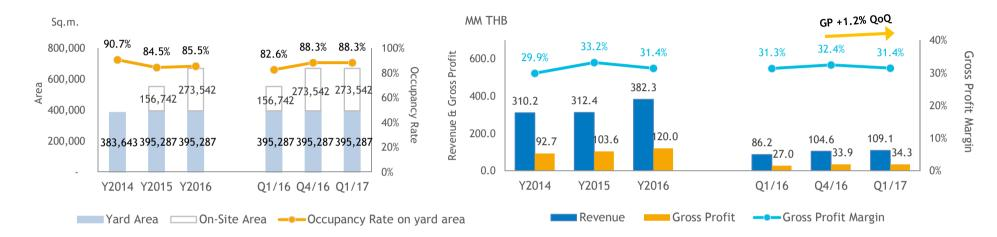
GROUP

# Revenue and Gross Profit by Business (Cont'd)

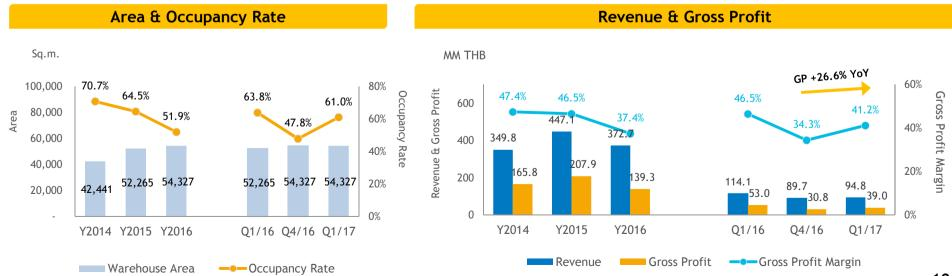
Warehouse & Yard Management: Automotive

Area & Occupancy Rate





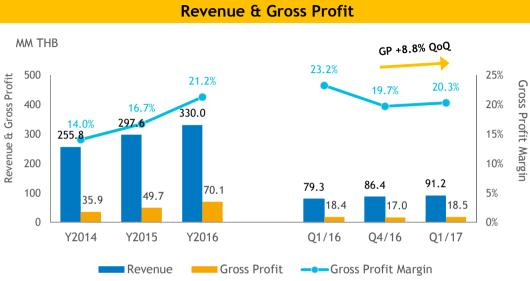
Warehouse & Yard Management: Cold Storage



# Revenue and Gross Profit by Business (Cont'd)

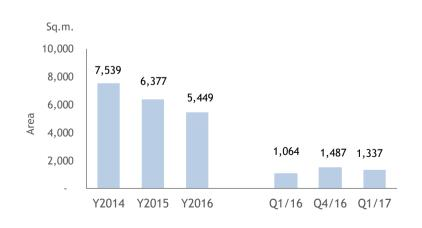
**Transportation & Distribution Service** 



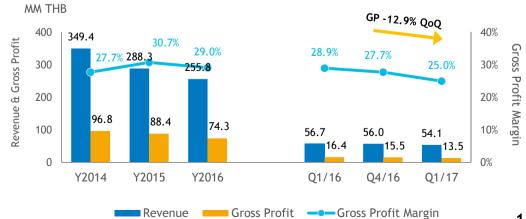


**Moving Service** 

Revenue & Gross Profit



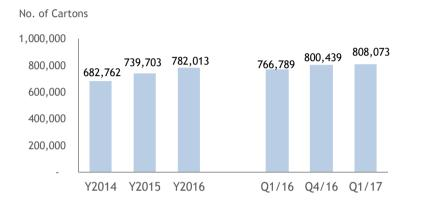
No. of Jobs



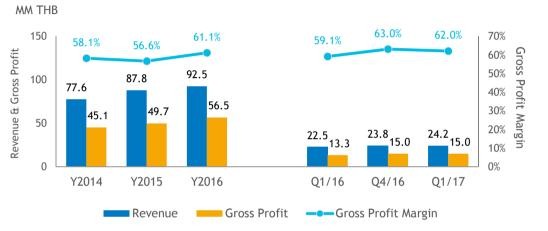
# Revenue and Gross Profit by Business (Cont'd)

Record & Info Management

### No. of Cartons

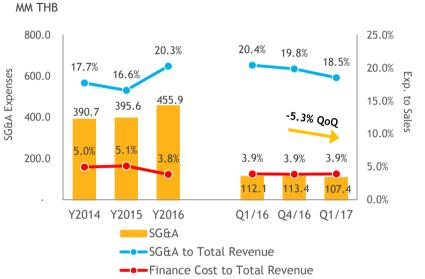


Revenue & Gross Profit

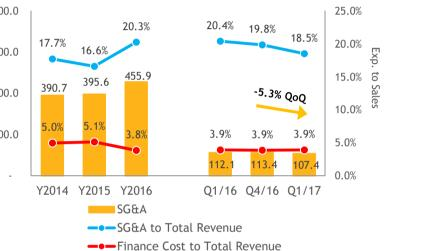


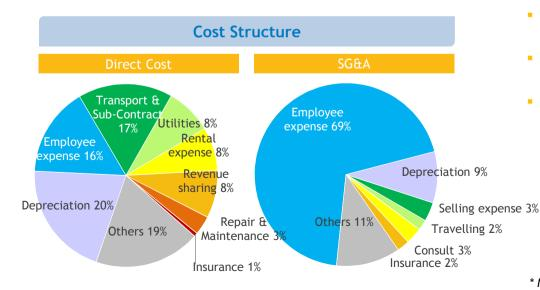
# SG&A Expenses & Net Profit



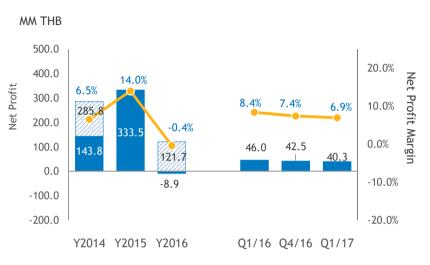


SG&A Expenses & Finance Cost





Net Profit\* and Net Profit Margin

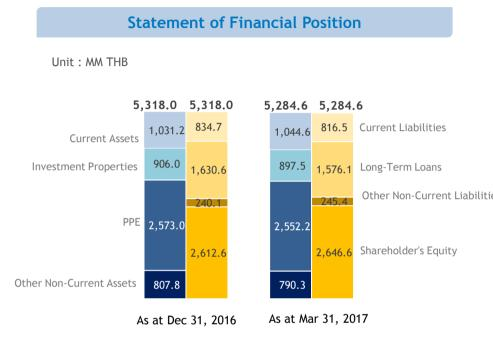


Net Profit\* 💯 Net Profit excl. extra items —•— Net Profit Margin

- Q1-2017 Net profit\* dropped from share of loss of investments in associates and joint ventures.
- SG&A expenses decreased mainly from economizing of business development expense.
- Finance cost increased as a result of 500MB Bond issuance during Q4-2016.

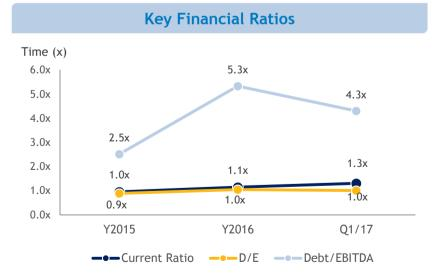






- D/E maintained at 1.0x
- Interest bearing debts to Equity = 0.78x

Cash Flows				
(Unit : MM THB)	2015	2016	Q1/17	
Cash and Cash Equivalents at 1 Jan	201.9	191.0	259.8	
Operating Activities	738.5	383.3	113.3	
Investing Activities	(733.0)	(514.5)	17.5	
Financing Activities	(16.4)	200.0	(91.9)	
Net Increase / (Decrease)	(10.9)	68.8	38.9	
Cash and Cash Equivalents at 31 Dec 15-16 and 31 Mar 17	191.0	259.8	298.7	







# III. Project Update







### JWD Chemical Supply Chain (JCS)



- Dangerous goods storage warehouse area of 6,900 Sq.m.
- Provide value added services of dangerous goods & chemicals supply chain management: sorting, repacking, labeling
- Start operation July 2016
- Q1-17 OR 48%
- Acquire new key customer already and expected to reach break-even point by Q3/2016









## LCL Consolidation Hub



- Provide service for Less-Than-Container-Load (LCL) Freight
- LCL Consolidation Hub in existing free-zone area

 Receive license for the consolidation hub operation from custom on Mar 31, 2017









# SIAM JWD LOGISTICS



- Siam JWD Logistics Co., Ltd. , JV Project with Siam Motors Group
- Siam JWD Logistics will be a part of the supply chain infrastructure of automotive part industry to manage and support auto-part's vendors for Siam motors group
- Offering a full supply chain solution, covered warehouse and inventory management, auto-part sequencing, part & CBU distribution and dedicated tailor-made solution.
- Involve in 2 factories to make a service plan.
- Start operation and recognize revenue in Q2/2016
- More factories are in pipeline.











## Solar Roof Project



- Expand more solar roof project in cold chain site
- Gain energy saving benefit





## Multi Country Consolidation Hub



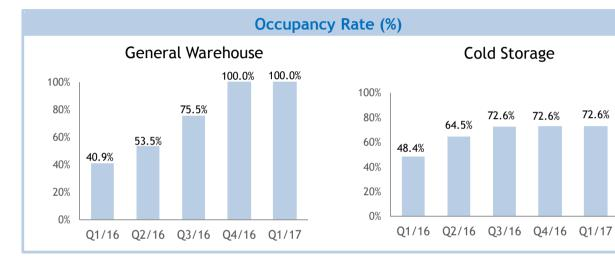


- Cold chain project in Bangna
- Benefit from Free Zone





## Laos Warehouse/ Cold Storage




- Start operation in Jan 2016
- Initial area of 720 Sq.m.

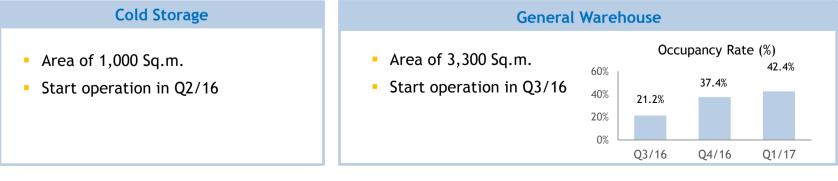






## Myanmar Warehouse/ Cold Storage









### Cambodia Warehouse





 Warehouse area of 4,428 Sq.m., general 3,628 Sq.m.

and cold storage 800 Sq.m.

- Start operation Q4/16
- Full operation in Q1/17

#### **Occupancy Rate (%)** General Warehouse **Cold Storage** 100% 100% 80% 80% 67.0% 58.3% 60% 60% 36.9% 32.6% 40% 40% 20% 20% 0% 0% Q4/16 Q1/17 Q4/16 Q1/17

24





## Cambodia Logistics Hub

## Cambodia Chemical Project













Nationwide distribution

Logistics through new mode of transportation





Transportation of specialized product

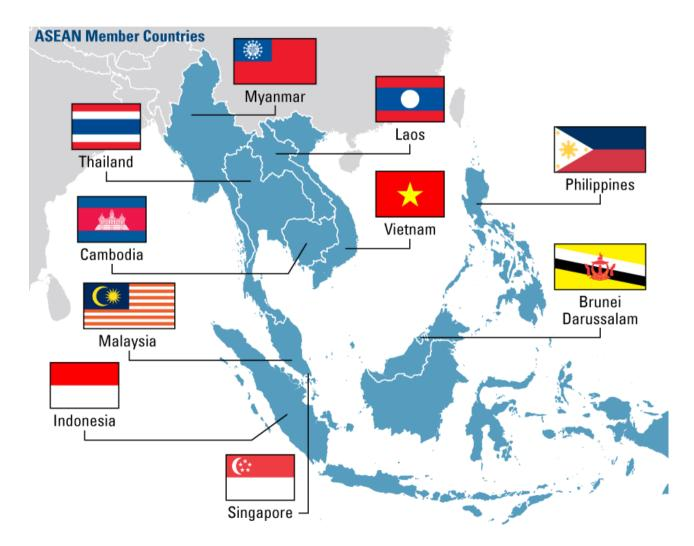






## Inorganic Growth

- JV and M&A with local partners both domestic and overseas in the region







# THANK YOU

JWD InfoLogistics Public Company Limited 222 Krungthep Kreetha Road, Huamark, Bangkapi, Bangkok 10240 Tel: +66 2710-4020 Fax: +66 2710-4024 www.jwd-group.com

For further information, please contact <u>ir@jwd-logistics.com</u>





The information contained in this presentation is strictly confidential and is prepared and provided by JWD InfoLogistics PCL (the "Company" or "JWD") to you solely for your reference. By viewing all or part of this presentation, you are agreeing to maintain absolute confidentiality regarding the information disclosed in this presentation. By attending this presentation, you are agreeing to be bound by the restrictions setout below. Any failure to comply with these restrictions may constitute a violation of applicable securities laws. Neither this presentation nor any part thereof may be (i) used or relied upon by any other party or for any other purpose; (ii) copied, photocopied, duplicated or otherwise reproduced in any form or by any means; or (iii) redistributed, passed on or otherwise disseminated, to any other person either in your organization or elsewhere. By attending this presentation, participants agree not to remove this document, or any materials provided in connection herewith, from the conference room where such documents are provided without express consent from the Company and its respective affiliates or advisors.

Although care has been taken to ensure that the information in this presentation is accurate, and that the opinions expressed are fair and reasonable, the information is subject to change without notice, its accuracy is not guaranteed, has not been independently verified and it may not contain all material information concerning the Company and its subsidiaries. None of the Company nor any of its respective affiliates or advisors nor any of its or their respective members, directors, officers, employees or affiliates make any representation or warranty (express or implied) regarding, nor assumes any responsibility or liability for, the accuracy or completeness of, or any errors or omissions in, any information contained herein. Accordingly, none of the above nor any other person accepts any liability (in negligence, or otherwise) for any loss arising from or in connection with any use of this presentation or its contents.

In addition, this presentation contains financial information and result of operation, and may contain certain projections, plans, strategies, and objectives of the Company, that are not statements of historical fact which would be treated as forward looking statements that reflect the Company's current views with respect to future events and financial performance. These views are based on a number of estimates and current assumptions which are subject to business, economic and competitive uncertainties and contingencies as well as various risks and these may change over time and in many cases are outside the control of the Company and its directors. You are cautioned not to place undue reliance on these forward looking statements, which are based on the current view of the management of the Company on future events. No assurance can be given that future events will occur, that projections will be achieved, or that the Company's assumptions are correct. Such forward-looking statements are not guarantees of future performance and accordingly, the actual results, financial condition, performance or achievements of the Company may differ materially from those anticipated by the Company in the forward looking statements.

In providing this document, the Company does not undertake to provide you with access to any additional information or to update the information contained in the document or to correct any inaccuracies therein which may become apparent.